JMP Hygiene Baselines pre-COVID-19

www.washdata.org

UNICEF Regional Office for Latin America and Caribbean

We do not know how many people in Latin America and Caribbean do not have a handwashing facility with soap and water on premises

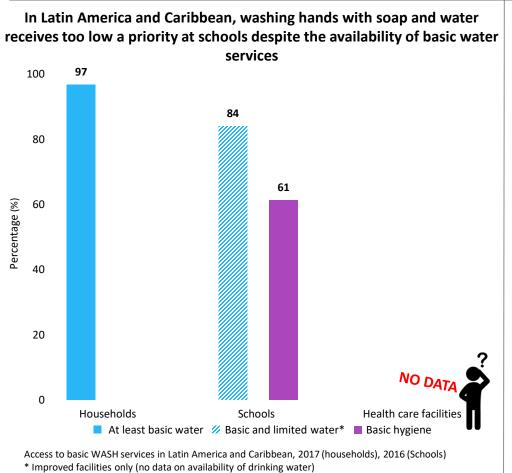
2 out of 5 schools in Latin America and Caribbean do not have handwashing facilities with soap and water available to students

We do not know the proportion of health care facilities in Latin America and Caribbean that have functional hand hygiene facilities with soap and water or hand sanitizer

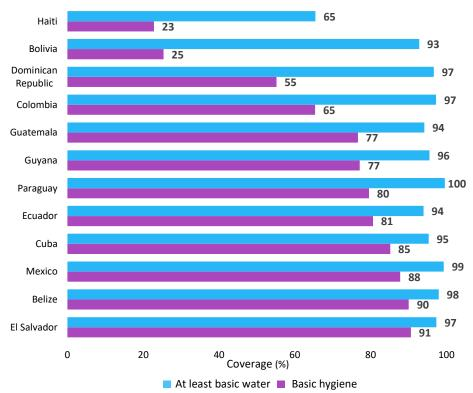
- Frequent and proper hand hygiene is one of the most important measures that can be used to prevent infection with the COVID-19 virus
- There are two main routes of transmission of the COVID-19 virus: respiratory and poor hygiene
- The COVID-19 virus has not been detected in drinking-water supplies, and based on current evidence, the risk to water supplies is low
- Currently, there is no evidence about the survival of the COVID-19 virus in drinking-water or sewage

Conventional, centralized water treatment methods that use filtration and disinfection should inactivate the COVID-19 virus

Source: Water, sanitation, hygiene, and waste management for the COVID-19 virus – Interim Guidance 23 March 2020, WHO and UNICEF



Availability of basic water services does not seem to be the limiting factor for having a hand washing facility with soap and water at home



Access to at least basic water services and hygiene services at home for countries with available nationally representative data, Latin America and Caribbean, 2017.

SDG standards for basic WASH services at households, schools and health care facilities

	Water	Sanitation	Hygiene		Waste Management	Environmental Cleaning		
Home	Drinking water from an improved source ¹ , provided collection time is not more than 30 minutes for a roundtrip including queuing	Use of improved facilities ² which are not shared with other households	Availability of a handwashing facility on premises with soap and water		hygiene call for the	water, sanitation and provision of WASH		
Schools	Drinking water from an improved source is available at the school	Improved facilities, which are single-sex and usable at the school	Handwashing facilities at school, which have water and soap available			ls and Health Care ities"		
Health Facilities	Water is available from an improved source on the premises.	Improved sanitation facilities are usable with at least one toilet dedicated for staff, at least one sex-separated toilet with menstrual hygiene facilities, and at least one toilet accessible for people with limited mobility	Functional hand hygiene facilities (with water and soap and/or alcohol-based hand rub) are available at points of care, and within 5 metres of toilets.	leas infe	ste is safely segregated into at st three bins, and sharps and ectious waste are treated and posed of safely	Basic protocols for cleaning are available, and staff with cleaning responsibilities have all received training		

¹ Improved water sources are those which by nature of their design and construction have the potential to deliver safe water. These include piped water, boreholes or tube wells, protected dug wells, protected springs, rainwater and, packaged or delivered water. ² Improved sanitation facilities are those designed to hygienically separate human excreta from human contact. These include wet sanitation technologies – such as flush and pour flush toilets connecting to sewers, septic tanks or pit latrines – and dry sanitation technologies – such as dry pit latrines with slabs, and composting toilets.



Source: WHO/UNICEF Joint Monitoring Programme for Water Supply, Sanitation and Hygiene (JMP)

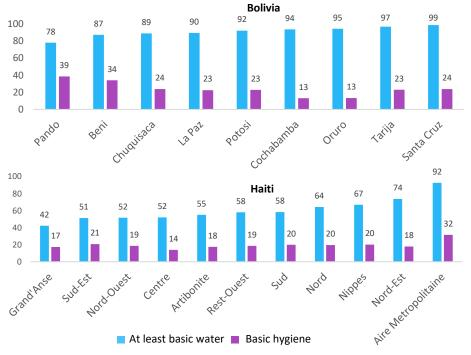




Hygiene Baselines pre-COVID-19 Household and population data

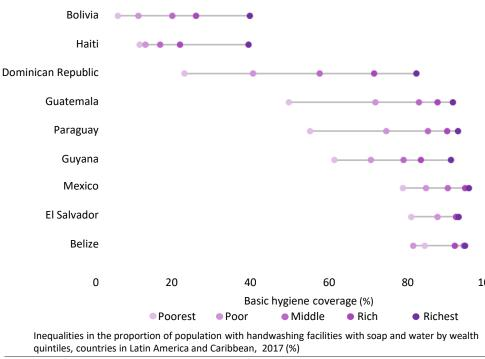
www.washdata.org

Use of handwashing facilities with soap and water at sub-national level doesn't seem dependent on availability of basic water services

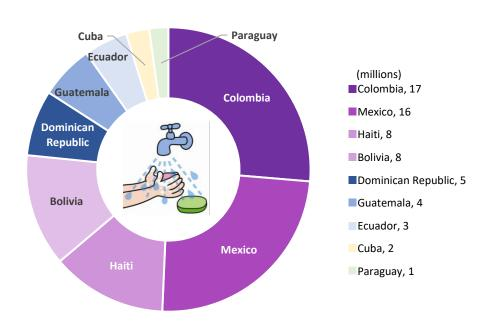


Basic water and basic sanitation at household level, sub-national regions of Bolivia and Haiti Source: Bolivia EDS 2016 and Haiti DHS 2017

There are large disparities in the availability of handwashing facilities at home between the poorest and richest in Latin America and Caribbean

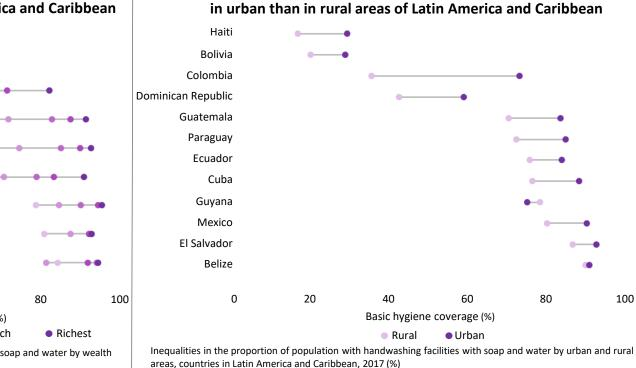


Millions of people in Latin America and Caribbean are still without basic handwashing facilities with soap and water at home

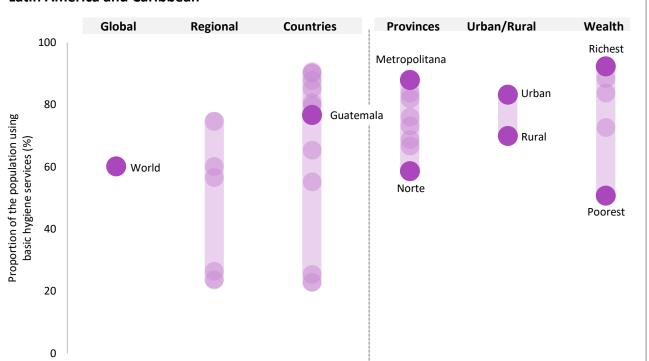


Distribution of population without basic hygiene at the household: Countries in Latin America and Caribbean with available estimates and more than 1 million people without basic hygiene, 2017

Handwashing facilities with soap and water are more prevalent

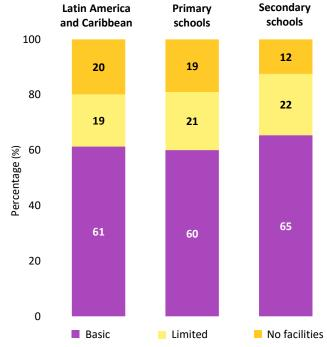






Population with basic hygiene facilities disaggregated by UNICEF regions, countries and Guatemala, provinces, urban-rural & wealth quintiles, (%); Sources: JMP 2019 and Guatemala DHS 2015

Four out of ten schools do not have handwashing facilities with soap and water



Latin America and Caribbean, hygiene ladders, national, primary- and secondary schools 2017

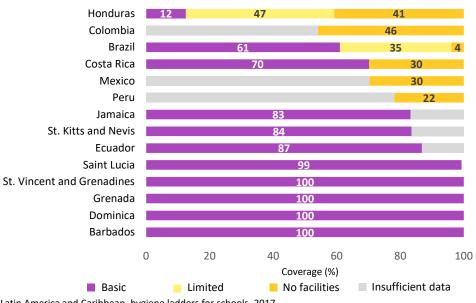
Schools and Health Care Facilities

Hygiene Baselines pre-COVID-19

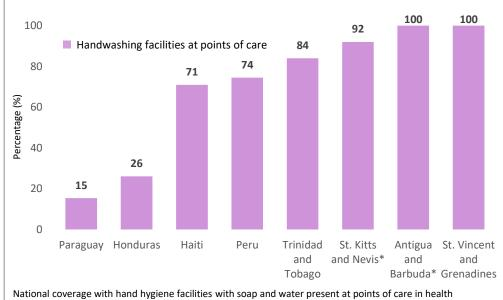
Estimates for hygiene facilities at schools available for 14 of the 33 countries in Latin America and Caribbean

MP

WHO UNICEF



Estimates for hand hygiene facilities at points of care health care facilities available for 7 of the 33 countries in Latin America and Caribbean



care facilities, Latin America and Caribbean countries, 2016 and * 2010

Latin America and Caribbean, hygiene ladders for schools, 2017

Regularly washing hands with soap and water is a behaviour that is difficult to measure at the population level. Asking people if, or when, they WASH their hands usually does not result in reliable answers as most people will be over-reporting their own "good" behaviour. The presence in a household, school or health care facility of a dedicated place or facility for washing hands and the presence of soap and water at that facility, has shown to be a good predictor for people regularly washing their hands with soap and water. A global expert panel suggested that this indicator be used to estimate actual hand washing behavior among a population. This then became the indicator for the monitoring of the SDG hygiene targets.



For more information see: Practical Guide for Measuring Handwashing Behavior https://www.wsp.org/sites/wsp/files/publications/WSP-Practical-Guidance-Measuring-Handwashing-Behavior-2013-Update.pdf

				ŀ	louse	holds	5	1							Sch	ools									Heal	th Ca	re Fa	cilitie	s			
		N	ation	al		Rural		ι	Urbar	ו		N	ation	al	Р	rimar	ŢУ	Se	conda	ary			Ν	latior	nal		Н	ospita	als	Non	i-Hosp	oitals
Country	Year	Basic	Limited (without water or soap)	No facility	Basic	Limited (without water or soap)	No facility	Basic	Limited (without water or soap)	No facility	Year	Basic hygiene services	Limited hygiene services	No hygiene services	Basic hygiene services	Limited hygiene services	No hygiene services	Basic hygiene services	Limited hygiene services	No hygiene services	Year	Basic hygiene services	Limited hygiene services	No hygiene services	Handwashing facilities at points of care	Handwashing facilities at toilets	Basic hygiene services	Limited hygiene services	No hygiene services	Basic hygiene services	Limited hygiene services	No hygiene services
Anguilla	-	-	-	-	-	-	-	-	-	-	-	-	-	-	-	-	-	-	-	-	2016	-	-	-	-	-	-	-	-	-	-	-
Antigua and Barbuda	-	-	-	-	-	-	-	-	-	-	-	-	-	-	-	-	-	-	-	-	2016	-	-	-	100	-	-	-	-	-	-	-
Argentina	-	-	-	-	-	-	-	-	-	-	2016	-	-	-	-	-	-	-	-	-	2016	-	-	-	-	-	-	-	-	-	-	-
Barbados	-	-	-	-	-	-	-	-	-	-	2016	100	0	0	100	0	0	100	0	0	2016	-	-	-	-	-	-	-	-	-	-	-
Belize	2017	90	9	1	90	9	2	91	9	0	2013	66	25	9	66	25	9	-	-	-	2016	-	-	-	-	-	-	-	-	-	-	-
Bolivia (Plurinational State of)	2017	25	15	59	19	27	54	28	10	62	2016	-	-	-	-	-	-	-	-	-	2016	-	-	-	-	-	-	-	-	-	-	-
Brazil	-	-	-	-	-	-	-	-	-	-	2016	61	35	4	61	35	4	65	33	2	2016	-	-	-	-	-	-	-	-	-	-	-
British Virgin Islands	-	-	-	-	-	-	-	-	-	-	-	-	-	-	-	-	-	-	-	-	2016	-	-	-	-	-	-	-	-	-	-	-
Chile	-	-	-	-	-	-	-	-	-	-	2016	-	-	-	-	-	-	-	-	-	2016	-	-	-	-	-	-	-	-	-	-	-
Colombia	2017	65	4	30	35	6	60	73	4	23	2016	-	54	46	-	-	-	-	-	-	2016	-	-	-	-	-	-	-	-	-	-	-
Costa Rica	-	-	-	-	-	-	-	-	-	-	2016	70	0	30	68	0	32	76	2	23	2016	-	-	-	-	-	-	-	-	-	- 1	-
Cuba	2017	85	10	5	76	12	12	88	9	3	2016	-	-	-	-	-	-	-	-	-	2016	-	-	-	-	-	-	-	-	-	-	-
Dominica	-	-	-	-	-	-	-	-	-	-	2016	100	0	0	100	0	0	100	0	0	2016	-	-	-	-	-	-	-	-	-	-	-
Dominican Republic	2017	55	16	29	42	16	42	58	16	26	2016	-	-	-	-	-	-	-	-	-	2016	-	-	-	-	-	-	-	-	-	-	-
Ecuador	2017	81	10	10	75	16	8	84	6	10	2016	87	-	-	80	-	-	94	-	-	2016	-	-	-	-	-	-	-	-	-	-	-
El Salvador	2017	91	7	3	86	10	4	92	5	2	2016	-	-	-	-	-	-	-	-	-	2016	-	-	-	-	-	-	-	-	-	-	-
Grenada	-	-	-	-	-	-	-	-	-	-	2016	100	0	0	100	0	0	100	0	0	2016	-	-	-	-	-	-	-	-	-	-	-
Guatemala	2017	77	21	3	70	27	3	83	14	2	2016	-	-	-	-	-	-	-	-	-	2016	-	-	-	-	-	-	-	-	-	2	-
Guyana	2017	77	11	12	78	12	10	75	9	16	2014	-	-	-	-	-	-	-	-	-	2016	-	-	-	-	-	-	-	No			-
Haiti	2017	23	61	16	16	63	21	29	60	12	2016	-	-	-	-	-	-	-	-	-	2016	-	-	-	71	-	-	-		DATA	Ă.	-
Honduras	-	-	-	-	-	-	-	-	-	-	2016	12	47	41	5	-	-	21	-	-	2016	-	-	-	26	-	-	-	-	-	٦F-	-
Jamaica	-	-	-	-	-	-	-	-	-	-	2016	83	-	-	94	-	-	69	-	-	2016	-	-	-	-	-	-	-	-	-		-
Mexico	2017	88	9	3	80	15	5	90	8	2	2016	-	70	30	-	67	33	-	72	28	2016	-	-	-	-	-	-	-	-	-	- 1	-
Montserrat	-	-	-	-	-	-	-	-	-	-	-	-	-	-	-	-	-	-	-	-	2016	-	-	-	-	-	-	-	-	-	- 1	-
Nicaragua	-	-	-	-	-	-	-	-	-	-	2016	-	-	-	-	-	-	-	-	-	2016	-	-	-	-	-	-	-	-	-	-	-
Panama	-	-	-	-	-	-	-	-	-	-	2016	-	-	-	-	-	-	-	-	-	2016	-	-	-	-	-	-	-	-	-	-	-
Paraguay	2017	80	18	2	72	25	3	84	13	2	2016	-	-	-	-	-	-	-	-	-	2016	-	-	-	15	-	-	-	-	-	-	-
Peru	2017	-	-	-	56	42	3	-	-	-	2016	-	78	22	-	78	22	-	78	22	2016	-	-	-	74	-	-	-	-	-	-	-
Saint Kitts and Nevis	-	-	-	-	-	-	-	-	-	-	2016	84	-	-	79	-	-	100	0	0	2010	-	-	-	92	-	-	-	-	-	-	-
Saint Lucia	-	-	-	-	-	-	-	-	-	-	2016	99	-	-	99	-	-	100	0	0	2016	-	-	-	-	-	-	-	-	-	-	-
Saint Vincent and the Grenadines	-	-	-	-	-	-	-	-	-	-	2016	100	0	0	100	0	0	100	0	0	2016	-	-	-	100	-	-	-	-	-	-	-
Suriname	_	-	-	-	-	- I	_	-	-	-	_	-	-	-	_	-	-	-	-	-	2016	-	-	_	-	_	-		-	-	· - ·	_
Trinidad and Tobago	-	-	-	-	-	-	-	_	-	-	-	-	-	-	_	-	-	-	-	-	2010	_	-	-	84	-	-	-	-	-	- I	_
Turks and Caicos Islands		-	_	-	-	-	_	-	_	-	-	-	-	_	-	_	-	_	_	-	2010	_	_	_	-	_	-	-	-	-	- 1	_
Uruguay	-	-	-	-	-	-	-	-	-	-	2016	-	-	-	_	-	-	-	-	-	2016	_	-	-	-	-	-	-	-	-	-	-
Venezuela (Bolivarian Republic of)	-	-	-	-	-	-	-	-	-	-	2016	-	-	-	-	-	-	-	-	-	2016	-	-	-	-	-	-	-	-	-	-	-
Latin America and Caribbean	2017	-	-	-	59	21	19	-	-	-	2016	61	19	20	60	21	19	65	22	12	2016	-	-	-	-	-	-	-	-	-	-	-

Sources: Population data on Hygiene: Progress on household drinking water, sanitation and hygiene 2000-2017: Special focus on inequalities, JMP, 2019; WASH in Schools data: Drinking Water, Sanitation and Hygiene in Schools -Global baseline report 2018, JMP, 2018; WASH in Health Care Facilities data: WASH in Health Care Facilities; global baseline report, JMP, 2019

Hygiene Baselines pre-COVID-19

Resources

WHO/UNICEF Technical Brief: Water, Sanitation, Hygiene and Waste **Management for COVID-19**

(A) World Heath Organization	unicef
Water, sanitation, hygiene, for the COVID-19 virus Interim guidance 19 March 2020	and waste management
Background	1. COMB-Pressalisies
This interact guidance experiments for influence percention and perceiver (FEC) documents for solution percentioning WEO positions on using material and hards are trans- related to the solution of the solution of the solution of the solution of the solution of the solution of bodies are perceived or distance processions of bodies and perceived on the solution of the solution and perceived on the solution of the	These are two assessments of the COVID- tions requestion with the covid-transmission of the COVID- tions requested where an advanced presses ranging as merces. An approxes which is in dome meters with sampoor which integrations suppresses consenting, engling is not do e l'hoir coposal or approxed prime of the sampoor of the line request or approxed prime of the sampoor of the integration of the sample of the sampoor of the restored values. One of the sample of the sampoor behand individual case were as a menus of transmission (and memory). 2 (49) will cause of constituted (2017b)- Approximately 2 (49) will cause of constituted (2017b)-
valuations: distance exploring the very distance distance of the second product constantials, and with the second distance distan	Approximately 2: One in State Obstantial Conference dresses present Volt Barchens, ¹⁴ and two window durant COVPD-19 and T&DA Supposed in the Stand Austin COVPD-19 and the Article Article Article Article for COVPD-19 and Article Article Article Article for COVPD-19 and the Article Article Article Interview on reports of Stand and and Article Article COVPD-19 and Article Artic
 CHD 3** car manufacture: Anyma roma transmission of the CHD 3 with the	1 Engineering the CPU Fill of the CPU Fill

This Technical Brief is This Technical Brief supplements existing written in particular for Infection, Prevention and Control (IPC) documents by referring to and summarizing WHO guidance on water, sanitation and health care waste which is relevant for viruses (including coronaviruses).

water and sanitation practitioners and providers and is regularly updated.

Check for new updates from: https://www.who.int/publicationsdetail/water-sanitation-hygiene-and-waste-management-for-covid-19

UNICEF Hygiene Programming Guidance Note COVID-19 Emergency Response

In Note provides guidance on which aspects is prodon company as part of a brandon rais or integra to provide a comprohenoime guide to moto and upostorin to their about when one particle gapes in hygiene promotion during part in document is intendentifier IRRAH and GID to cobraine programments and memory. The	In the COMD Introduced is consider when planning and explorementing a hyper metapological schematical engagementation. But it is introducing a schematical engagementation and com- paging with local governments and COD contesigners in the mer virus. The content is a lased on issues is any plantic which mempercless and general programming filters at courry plants working schematical programming international context (SMC) with COD, which we can expland a schematical context and schematical schematical schematical schematical schematical schematical schematical schematical schematical schematical schematical schematical schematical schem
In this provide public or which append to in Note provides public on which append to motion compaging a part of a fraction risk or in reserve to provide a comprehensive public respiration of the provides a comprehensive public parts of dependents. In this appendix when eng- tandor damps in the provides a transport to factor of provides and the provides and the appendix public of the provides and the pro- tochand programmer in intervolution PRAFs and GOD to indocument in intervolutions with responses. The se- midmain programmer is the providences and the pro- tochand programmer in the providences and the pro- tochand programmer. The se-	In the COMD Introduced is consider when planning and explorementing a hyper metapological schematical engagementation. But it is introducing a schematical engagementation and com- paging with local governments and COD contesigners in the mer virus. The content is a lased on issues is any plantic which mempercless and general programming filters at courry plants working schematical programming international context (SMC) with COD, which we can expland a schematical context and schematical schematical schematical schematical schematical schematical schematical schematical schematical schematical schematical schematical schematical schem
In Note provides guidance on which aspects is prodon company as part of a brandon rais or integra to provide a comprohenoime guide to moto and upostorin to their about when one particle gapes in hygiene promotion during part in document is intendentifier IRRAH and GID to cobraine programments and memory. The	Is consider when planning and implementing a hygin communication. Is communicy engagement strategy, is approximate the second strategy of the second strategy of the new year. The content is based in insearch are the new year. The content is based to insearch are platic heat on second strategy of the second strategy attement of content of those working begin the or the Content or content is when its directly relation and the second or content is when its directly relation and the second or directly and dispersion of the second strategy of the operation of the second strategy of the second or directly work is second to the second strategy of the directly operation of the second strategy of the second strategy of the second strategy of the second strategy of the directly operative second strategy of the second strategy of the directly operative second strategy of the second strategy of the directly operative second strategy of the
endors campaign as per of a tenselar rais or t metant to provide a simple-tension guide to imply and usedown to time, about when eng- taxion of angle interventions in the context of parking gass is hygiere promotion during parts is document is interveted for IRASH and CAD of costenat improved with and tensories.	communities, is community engineered studies; is to desping a stratewise change company, the risk paping with tool government and CAD ontexpans the new visus. The content is based on issuants base public health emergencies and general programming officers at ocumy officer working together on the Cox event is when UNCEP WIGHT and CAD officers or public yeard separate systems; and coll coll officers or public yeard separate visions; and coll coll officers of all of open-works visions; separate visions; making to public discussions visions; expensions instead to fit
cubrask preparedness and response. The s	extent to which UNCEP WIGH and C4D officers or p country and depends on (1) preserve and capacity in righ of government systems, especially installed to the
ICCEF C4D and WASH (colorgan); (2) shere blocker of national charmels, comparatively administrativelycation promotion), in any some	eranic, UNACED WASH officians provide instructed input of realized hyperio promotion activities to ensure th
are wire in asperate documents for publicity	e on Coxid-19 /PC programming in activate and MCF.
word at to know	
ofly, what is essential for hygiene providion p Reconstruction of COVE: 19: respiratory and	rectilizents to know to that there are two main rectan contact.
at on surfaces where the vitus could remain st	ded person coughs or sheeces. Dispets may also later and thus the immediate environment of an emission (costad immediate). The risk of calching opperat 10 be law.
fairt resources to read	
are WHO-UNICEF IRABITION oval brief.	Nigo, (www.who.int/publications-data/header- sandation-typewe and waite num-operativity public 19
INO technical guidance pages on IPC	High Yawa and other angle on Saman Young provides an 20 March 10 galar solution provides and on the High Yawa and on the same for all solutions
HO revised unline PC training	reput/openatio.org/tourses/COVID-16/PC-EH
in tay ite stat requiri, side dipartit a tergerate org viciti,	er ant lyse of section. The education provided by evolve as

This Note is intended for WASH and C4D officers working together on the COVID-19 outbreak preparedness and response. It provides guidance on which aspects to consider when planning and implementing a hygiene promotion campaign as part of a broader risk communication & community engagement strategy. The content is based on lessons learnt regarding gaps in hygiene promotion during past public health emergencies and general programming.

Check for new updates from: https://washdata.org/monitoring/hygiene

JMP Core Questions to Strengthen National Monitoring of SDG 6.1 and 6.2 on Water, Sanitation and Hygiene through Household Surveys and Censuses, Education Monitoring Information Systems (EMIS) and Health Management Information Systems (HMIS)

JMP Core questions on water, sanitation and hygiene for household surveys



During the MDG period the JMP partnered with major international survey programmes to develop and standardize core questions and indicators for use in national household surveys and censuses which were the prime data sources for the JMP.

Since publication of the JMP core questions in 2006, international survey programmes have aligned their questionnaires and the core questions have been used extensively in national

surveys and censuses around the world, leading to increased harmonization of national WASH data.

The indicators selected for monitoring the SDG WASH targets build on the established improved/unimproved facility type classification and introduce additional criteria, derived from the human rights to safe drinking water and sanitation, relating to the level of service provided. Since 2012, the JMP has been

collaborating with the UNICEF Multiple Indicator Cluster Survey programme and other inter-national survey programmes to develop and test new questions that address the SDG criteria for service levels, including an innovative new module for water quality testing in household surveys.

Harmonizing approaches to monitoring WASH in Schools

International consultations between 2011 and 2013 identified schools as a priority setting for global WASH monitoring post-2015. A preliminary UNICEF review identified 149 countries with existing national data on WASH in primary schools but, found indicator definitions were often missing and varied widely between national data sources, limiting the potential for cross-country comparison.

The WHO/UNICEF JMP subsequently convened a global task team of WASH and education experts to review global norms and standards and develop a

harmonized set of core indicators and questions for monitoring basic drinking water, sanitation and hygiene services in schools. The official global indicator for SDG target 4.a refers to these harmonized definitions for WASH in schools ('as per WASH definitions') and the core questions and indicators are increasingly being incorporated into national Education Information Management Systems (EMIS) and major school surveys around the world. Continued collaboration between WASH and education stakeholders will be important to



support the progressive standardization of data collection and analysis for national and global reporting of WASH in schools.



Harmonizing approaches to monitoring WASH in Health Care Facilities

The core indicators and questions in this guide were developed by the Global Task Team for Monitoring WASH in Health Care Facilities (HCF), convened by the WHO/UNICEF Joint Monitoring Programme for Water Supply, Sanitation and Hygiene (JMP), and working under the auspices of the Global Action Plan on WASH in HCF. They are derived from current global normative documents, national standards and regulations, questions that have been used in facility assessment surveys and censuses, and the normative criteria of the human rights to water and sanitation: accessibility, availability, quality and acceptability.

National estimates can be derived from facility-based surveys that collect data via interviews and observations by trained enumerators, as well as routine administrative reporting systems filled out by health care workers and managers (e.g. Health Management Information Systems [HMIS]). The core questions are intended to be:

- 1. applicable for use in different types of data collection mechanisms
- 2. relevant in all countries and settings,
- 3. focused on the minimum criteria for provision of basic WASH services in HCF.

For countries where the minimum criteria for basic WASH services are not aspirational and monitoring systems have the capacity for additional questions, the core questions can be supplemented with additional questions from a list of possible topics provided in Annex A of the guide. This document:

- describes why it is important to adopt a harmonized set of core questions for monitoring WASH in HCF;
- presents core indicator definitions for "basic" WASH services in HCF and associated service ladders;
- introduces core questions to support harmonized data collection to monitor WASH in HCF;
 - provides an example of incorporating the core questions in national questionnaires (e.g. HMIS);
- presents examples of data analysis and tabulation to calculate coverage of "basic" WASH services in HCF; and
- suggests topics that could be used in detailed assessments that go beyond the minimum set of basic service indicators.